PLATEAU VALLEY HOSPITAL DISTRICT BOARD MEETING MINUTES

Tuesday, July 18, 2023

Attendance: Board: Steve Bryson, Don Mease, Mike Simons (via phone), Robert Hassell & John Polhemus. Staff & Consultants: Shannon Currier & Jessi Clark.

MEETING CALLED TO ORDER AT 1715 BY STEVE BRYSON, PRESIDENT.

- 1. ROLL CALL: All present with Mike Simons attending via the phone.
- 2. MINUTES

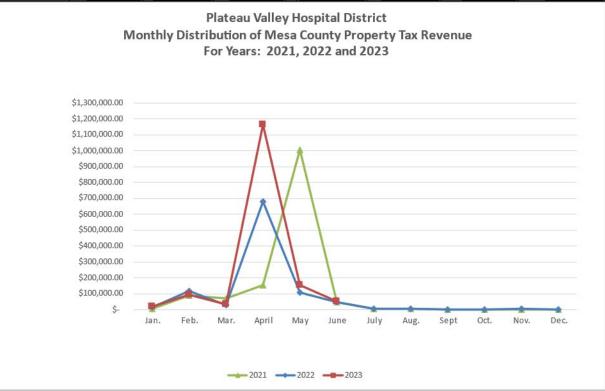
June 20, 2023, Regular Meeting

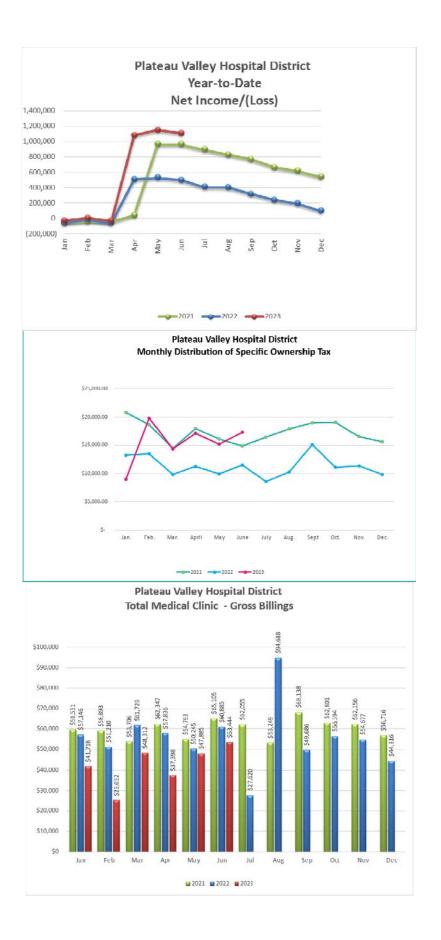
- Motion 1: Robert Hassell motioned that the Board of Directors approve the minutes of the June 20, 2023 regular meeting as presented. John Polhemus seconded. Motion carried unanimously.
- 3. CLINIC CONSULTANT REPORT Nothing reported.

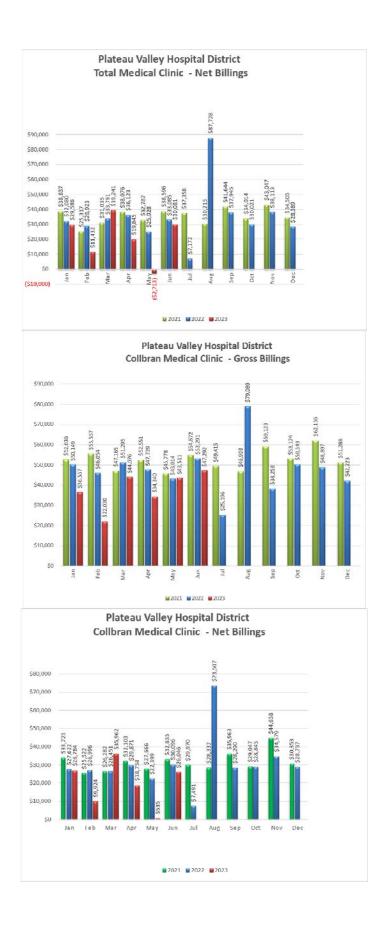
4. CONSULTANT CPA REPORT

Financial Report

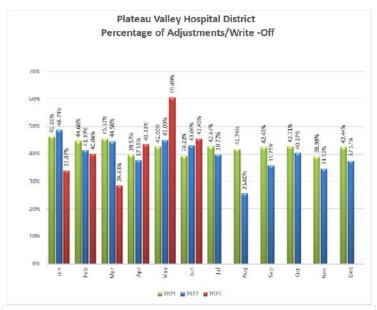
			June	e 2	2023			
		Write Offs	Net		Operating	Net Ordinary	Other	Net
	Charges	Misc. Inc.	Receipts		Expense	Income	Income/Exp	Income/(Loss)
Clinic-Collbran	47,292.05	-21,245.93	26,046.12		-122,524.57	-96,478.45	0.00	-96,478.45
Clinic-Mesa	6,151.60	-2,116.45	4,035.15		33,151.81	37,186.96	-40,202.64	-3,015.68
PVHS	0.00	0.00	0.00		0.00	0.00	0.00	0.00
Rental Building	940.00	0.00	940.00		-2,158.66	-1,218.66	0.00	-1,218.66
Administrative	0.00	<u>0.00</u>	0.00		-21,220.37	-21,220.37	80,753.19	59,532.82
Total	54,383.65	-23,362.38	31,021.27		-112,751.79	<u>-81,730.52</u>	40,550.55	<u>-41,179.97</u>



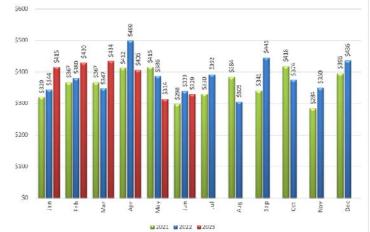


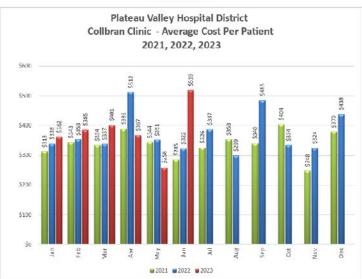


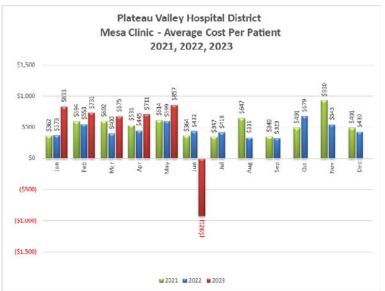




Plateau Valley Hospital District Combined Clinics - Average Cost Per Patient 2021, 2022, 2023







- Motion 2: Mike Simons motioned that the Board of Directors approves putting \$242,000 each into the certificates of deposit maturing in 2027 and 2028 along with \$242,000 in the FHLB agency bond. John Polhemus seconded. Motion carried unanimously.
- Motion 3: Robert Hassell motioned that the Board of Directors approves the payroll and accounts payable checks (#55062-55084) and the June contractual adjustments in the amount of \$23,362.38. Don Mease seconded. Motion carried unanimously.

5. ENVIRONMENTAL SERVICES

There was discussion of a plumbing issue at the Mesa Clinic. A plumber has been contacted and will be there on Wednesday.

- 6. NEW BUSINESS Nothing reported.
- 7. CLINIC REPORT

Census													
	Jan	Feb	Mar	Apr	May	Jun	Jul	Aug	Sept	Oct	Nov	Dec	YTD
Total Dr Appt	87	94	70	128	128	130							637
Dr # Days	10.0	10.0	7.0	11.0	10.0	10.0							58
Dr Ave/Day	10.30	10.50	11.14	12.18	13.90	13.60	####	####	####	#####	#####	####	11.98
Dr phone	16	11	8	6	11	6							58
FNP Appt	87	69	132	71	112	94							565
FNP Day	9.0	9.0	13.5	7.0	10.0	9.0							57.5
FNP Ave/Day	10.78	8.33	10.89	11.14	12.10	11.11	####	####	####	#####	#####	####	10.75
FNP phone	10	6	15	7	9	6							53
Lab/Inj	53	46	51	42	49	70							311
Pharm	3	1	0	2	2	2							10
AH Pharm	0	0	0	0	0	0							0
After Hours	2	0	1	0	0	1							4
Other	2	3	1	2	0	3							11
Paged Calls	19	16	19	23	13	20							110
Clinic New Pt	5	5	9	0	2	11							32
Clinic 1X Pt	0	1	0	0	0	1							2
M - Dr Appt	15	13	14	10	15	19							86

M - # Days	1	1	1	1	1	2							7
M - Ave/ day	15.00	14.00	14.00	11.00	15.00	10.00	####	####	####	#####	#####	####	12.71
M - DR phone	0	1	0	1	0	1							3
M - FNP appt	9	11	15	16	11	16							78
M - FNP # day	1.0	1.0	1.5	1.0	1.0	1.0							7
M - FNP ave/da	10.00	13.00	11.33	16.00		16.00	####	####	####	#####	#####	####	12.92
M - FNP phone	1	2	2	0	1	0							6
M - MA appt	9	7	4	2	8	12							42
M - Pharm	0	0	0	1	0	0							1
M - Other	1	1	0	1	0	0							3
M - New Pt	2	0	2	0	0	1							5
M - 1 X Pt	0	0	0	0	0	0							0
Collbran Clinic		•	•	•		°,							•
EW		/	EW		BH	BH	BH	Í					
2023 pt	day		ave			days	ave						
Jan 10		10	10.30)	97	9	10.	78			#D	IV/0!	
Feb 10	5	10	10.50)	75	9		33			#D	IV/0!	
	8	7	11.14		147	13.5	10.					IV/0!	
	5	6.5	14.62		78	7	11.		39) 4	1.5	8.67	
May 13		10	13.90		121	10	12.					IV/0!	
Jun 13		10	13.60		100	9	11.					IV/0!	
Jul	-	-	#DIV/0			-	#DIV					IV/0!	
Aug			#DIV/0				#DIV					IV/0!	
Sep			#DIV/0				#DIV					IV/0!	
			#DIV/0				#DIV					IV/0!	
UCI			#DIV/0				#DIV					IV/0!	
Oct Nov													
Nov											#D		
Nov Dec			#DIV/0	!			#DIV	/0!			#D	IV/0!	
Nov Dec Totals 65	6	53.5		!	618	57.5		/0!	39) 4	#D I.5		
Nov Dec Totals 65 Mesa Clinic			#DIV/0 12.26	!			#DIV	/0!	39) 4		IV/0!	
Nov Dec Totals 65 Mesa Clinic EW	EW	/	#DIV/0 12.26 EW	!	BH	BH	#DIV 10.	/0! 75	39) 4		IV/0!	
Nov Dec Totals 65 Mesa Clinic EW 2023 pt	EV day	/ /s	#DIV/0 12.26 EW ave	<u>!</u> 5	BH pt	BH days	#DIV 10. BH a	/0! 75 ve	39) 4	1.5	IV/0! 8.67	1
Nov Dec Totals 65 Mesa Clinic EW 2023 pt Jan 1	EW day 5	/ /s 1	#DIV/0 12.26 EW ave 15.00	! 5	BH pt 10	BH days 1	#DIV 10. BH a 10.	/0! 75 ve 00	39) 4	1.5	IV/0! 8.67 #DIV/0	
Nov Dec Totals 65 Mesa Clinic EW 2023 pt Jan 1 Feb 1	EW day 5 4	/ /s 1	#DIV/0 12.26 EW ave 15.00 14.00	! ; ;	BH pt 10 13	BH days 1 1	#DIV 10. BH a 10. 13.	Ve 00 00	39) 4	1.5	IV/0! 8.67 #DIV/0 #DIV/0	!
Nov Dec Totals 65 Mesa Clinic EW 2023 pt Jan 1 Feb 1 Mar 1	EW day 5 4 4	/ /s 1 1	#DIV/0 12.26 EW ave 15.00 14.00	! 5))	BH pt 10 13 17	BH days 1 1.5	#DIV 10. BH a 10. 13. 11.	/0! 75 00 00 33	39		1.5	#DIV/0 8.67 #DIV/0 #DIV/0 #DIV/0	! !
Nov Dec Totals 65 Mesa Clinic EW 2023 pt Jan 1 Feb 1 Mar 1 Apr	EW day 5 4 4 8	/ /s 1 1 0.5	#DIV/0 12.26 EW ave 15.00 14.00 14.00 16.00	! ;)))	BH pt 10 13 17 16	BH days 1 1.5 1	#DIV 10. BH a 10. 13. 11. 16.	/0! 75 00 00 33 00	39		I.5 0.50	IV/0! 8.67 #DIV/0 #DIV/0 #DIV/0 6.0	! ! D
Nov Dec Totals 65 Mesa Clinic EW 2023 pt Jan 1 Feb 1 Mar 1 Apr May 1	EW day 5 4 4 8 5	/ /s 1 1 0.5 1	#DIV/0 12.26 EW ave 15.00 14.00 14.00 16.00 15.00	! ;))))	BH pt 10 13 17 16 12	BH days 1 1.5 1 1	#DIV 10. BH a 10. 13. 11. 16. 12.	/0! 75 00 00 33 00 00	39		1.5 0.50	IV/0! 8.67 #DIV/0 #DIV/0 #DIV/0 6.0 #DIV/0	! ! D !
Nov Dec Totals 65 Mesa Clinic EW 2023 pt Jan 1 Feb 1 Mar 1 Apr May 1 Jun 2	EW day 5 4 4 8	/ /s 1 1 0.5	#DIV/0 12.26 EW ave 15.00 14.00 16.00 15.00 10.00	! 5)))))))	BH pt 10 13 17 16	BH days 1 1.5 1	#DIV 10. BH a 10. 13. 11. 16. 12. 16.	/0! 75 ve 00 00 33 00 00 00 00	39		1.5 0.50	IV/0! 8.67 #DIV/0 #DIV/0 #DIV/0 #DIV/0 #DIV/0	! ! D !
Nov Dec Totals 65 Mesa Clinic EW 2023 pt Jan 1 Feb 1 Mar 1 Apr May 1 Jun 2 Jul	EW day 5 4 4 8 5	/ /s 1 1 0.5 1	#DIV/0 12.26 EW ave 15.00 14.00 14.00 16.00 15.00 #DIV/0	! 5))))))) !	BH pt 10 13 17 16 12	BH days 1 1.5 1 1	#DIV 10. BH a 10. 13. 11. 16. 12. 16. #DIV	/0! 75 Ve 00 00 33 00 00 00 00 /0!	39		I.5 0.50	IV/0! 8.67 #DIV/0 #DIV/0 #DIV/0 #DIV/0 #DIV/0 #DIV/0	! ! D ! !
Nov Dec Totals 65 Mesa Clinic EW 2023 pt Jan 1 Feb 1 Mar 1 Apr May 1 Jun 2 Jul Aug	EW day 5 4 4 8 5	/ /s 1 1 0.5 1	#DIV/0 12.26 EW ave 15.00 14.00 14.00 16.00 15.00 10.00 #DIV/0 #DIV/0	! 5)))))) ! !	BH pt 10 13 17 16 12	BH days 1 1.5 1 1	#DIV 10. BH a 10. 13. 11. 16. 12. 16. #DIV #DIV	/0! 75 00 00 33 00 00 00 00 00 00 00 00 00 00 00 00 00 00 00 00 00 00 00	39		1.5 0.50	IV/0! 8.67 #DIV/0 #DIV/0 6.0 #DIV/0 #DIV/0 #DIV/0 #DIV/0 #DIV/0	! ! D ! ! !
Nov Dec Totals 65 Mesa Clinic EW 2023 pt Jan 1 Feb 1 Mar 1 Apr 1 Apr May 1 Jun 2 Jul Aug Sep	EW day 5 4 4 8 5	/ /s 1 1 0.5 1	#DIV/0 12.26 EW ave 15.00 14.00 14.00 16.00 15.00 10.00 #DIV/0 #DIV/0	! 5)))))) ! !	BH pt 10 13 17 16 12	BH days 1 1.5 1 1	#DIV 10. BH a 10. 13. 11. 16. 12. 16. #DIV #DIV #DIV	/0! 75 00 00 33 00 01 02	39		1.5	IV/0! 8.67 #DIV/0 #DIV/0 6.0 #DIV/0 #DIV/0 #DIV/0 #DIV/0 #DIV/0	! D ! ! !
Nov Dec Totals 65 Mesa Clinic EW 2023 pt Jan 1 Feb 1 Mar 1 Apr May 1 Jun 2 Jul Aug Sep Oct	EW day 5 4 4 8 5	/ /s 1 1 0.5 1	#DIV/0 12.26 EW ave 15.00 14.00 14.00 16.00 15.00 #DIV/0 #DIV/0 #DIV/0 #DIV/0	! 5))))) ! ! ! !	BH pt 10 13 17 16 12	BH days 1 1.5 1 1	#DIV 10. BH a 10. 13. 11. 16. 12. 16. #DIV #DIV #DIV #DIV #DIV	/0! 75 00 00 33 00 00 00 /0! /0! /0! /0!	39		1.5	IV/0! 8.67 #DIV/0 #DIV/0 #DIV/0 #DIV/0 #DIV/0 #DIV/0 #DIV/0 #DIV/0	! D ! ! ! !
Nov Dec Totals 65 Mesa Clinic EW 2023 pt Jan 1 Feb 1 Mar 1 Apr May 1 Jun 2 Jul Aug Sep	EW day 5 4 4 8 5	/ /s 1 1 0.5 1	#DIV/0 12.26 EW ave 15.00 14.00 14.00 16.00 15.00 10.00 #DIV/0 #DIV/0	! 5))))))) ! ! ! ! !	BH pt 10 13 17 16 12	BH days 1 1.5 1 1	#DIV 10. BH a 10. 13. 11. 16. 12. 16. #DIV #DIV #DIV	/0! 75 00 00 33 00 00 00 (0) (0) (0) (0) (0) (0) (0) (0) (0) (0) (0) (0) (0) (0)	39		1.5	IV/0! 8.67 #DIV/0 #DIV/0 6.0 #DIV/0 #DIV/0 #DIV/0 #DIV/0 #DIV/0	! D ! ! ! ! !

Provider Report. – nothing reported. ٠

District Administrator Report •

Athena conference – there was discussion of whether to pursue what the cost would be to send two people to the conference. Jessi will get a more concrete cost.
 Dr. Woodyard's anniversary – next year will be 30 years.

8. OLD BUSINESS

- Succession The contract has been completed and this item will be removed from the agenda. Jessi will contact the board with the start date.
- Internet Construction has begun. The Town has some permits to obtain and hook-up contracts still to complete the
 process. They are also trying figure out how to get fiber to their key locations like the clinic. Jessi will contact them
 with additional questions.
- Parking Lot Both lots are complete and will be removed from the agenda.
- 9. JULY EVALUATION / RAISES
 - Annual: Dixon, Barr
 - 3 Month: None
 - Motion 4: John Polhemus motioned that the Board of Directors accepts the evaluations of the employees and approves the annual raised applicable. Don Mease seconded. Motion carried unanimously.
 - Motion 5: Don Mease motioned that the Board of Directors adjourn the meeting at 1752. John Polhemus seconded. Motion carried unanimously.

Respectfully submitted,

Jessi Clark, District Administrator